
COSMOS

Design by Lievore Altherr Molina.

VIBIA





Led 2700K CRI >80 490 lm 108 lm/W Driver included: CC - Constant Current 350 mA 120V 50/60Hz

Electronic dimming: TRIAC Optional dimming: 0-10V or DALI or Lutron ECO

Installation and assembly Please see the installation manual

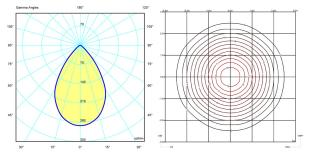
Light distribution

General lighting - opaque shade

Fixture suitable for general ambient illumination, distributing light mainly upward and/or downward.



Photometric data



Certificates



Reference

2500.

Application Pendants

Installation type Surface mounted

Description

COSMOS, designed by Lievore Altherr Molina, is a pendant collection composed of lacquered thermoplastic discs inspired by satellites orbiting the moon. With the incorporation of energy efficient LED technology, completely integrated in the interior of each piece, there is a perfect symbiosis between design and light source. Single pendant available in chocolate, green and light grey. Matte black lacquered canopy.

Diffuser

Polycarbonate diffuser

Materials

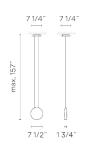
Body: ABS Diffuser: Polycarbonate Canopy: Steel

Finish

2500-14 Dark chocolate matte lacquer (RAL 8019)

2500-66 Matte light grey lacquer (Pantone 403)

Sketch



Electrical characteristics



425 Peachtree Hills Ave. NE #3 Atlanta, GA 30305 404.876.1064 sales@illumco.com

COSMOS

Reference **2501.**

Application Pendants

Installation type Surface mounted

Description

Diffuser

Materials

Body: ABS Diffuser: Polycarbonate Canopy: Steel

Polycarbonate diffuser

light grey. Two sizes. Matte black lacquered canopy.

Design by Lievore Altherr Molina.

VIBIA





Led 2700K CRI >80 490 lm 108 lm/W Driver included: CC - Constant Current 350 mA 120V 50/60Hz

Electronic dimming: TRIAC Optional dimming: 0-10V or DALI or Lutron ECO

Installation and assembly Please see the installation manual

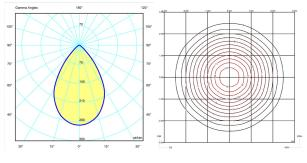
Light distribution

General lighting - opaque shade

Fixture suitable for general ambient illumination, distributing light mainly upward and/or downward.



Photometric data



Certificates



Electrical characteristics



425 Peachtree Hills Ave. NE #3 Atlanta, GA 30305 404.876.1064 sales@illumco.com



COSMOS, designed by Lievore Altherr Molina, is a pendant collection composed of lacquered thermoplastic discs inspired by satellites orbiting the moon. With the incorporation of energy efficient LED technology, completely integrated in the interior of each piece, there is a perfect symbiosis between design and light source. Single pendant available in chocolate, green and

2501-66 Matte light grey lacquer (Pantone 403)

Sketch





COSMOS

Design by Lievore Altherr Molina.

VIBIA





Led 2700K CRI >80 512 lm 113 lm/W Driver included: CC - Constant Current 350 mA 120V 50/60Hz

Electronic dimming: TRIAC Optional dimming: 0-10V or DALI or Lutron ECO

Installation and assembly Please see the installation manual

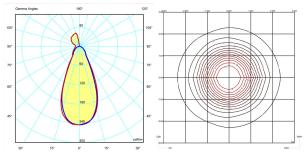
Light distribution

General lighting - opaque shade

Fixture suitable for general ambient illumination, distributing light mainly upward and/or downward.



Photometric data



Certificates





Reference 2502.

Application

Pendants

Installation type Surface mounted

Description

COSMOS, designed by Lievore Altherr Molina, is a pendant collection composed of lacquered thermoplastic discs inspired by satellites orbiting the moon. With the incorporation of energy efficient LED technology, completely integrated in the interior of each piece, there is a perfect symbiosis between design and light source. The LED in the interior provides a soft ambient glow, while a second LED provides downlight. Single moon shaped pendant available in off-white. Matte black lacquered canopy.

Diffuser

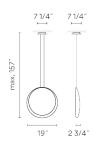
Polycarbonate diffuser

Materials Body: ABS Diffuser: Polycarbonate Canopy: Steel

Finish

2502-03 White matte lacquer (RAL 9010)

Sketch



Electrical characteristics

