

6.5" clear bubble, brushed brass, taupe cord





9" clear orb. black, black cord



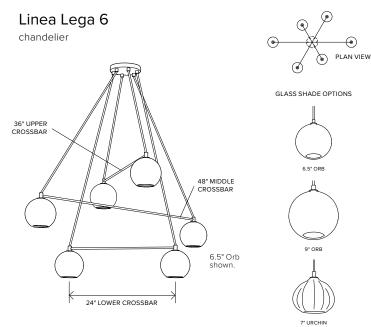


7" clear urchin, dark bronze, black cord

6.5" white enamel orb, satin nickel, silver cord

The Linea Lega chandelier is elegant, expressive, and strong. When you look at this fixture, it tells a story about the skill of the glass blowers and artisans that bring each unique Linea Lega to life. The metal and blown glass elevate this piece into a functional piece of art.

The Linea Lega 6 is part of the Linea Collection, which includes fixtures in various configurations and materials. See the full collection at siemonandsalazar.com.



Upper Crossbar: 36", Middle Crossbar: 48", Lower Crossbar: 24"

Crossbar length is from center to center of glass shade

Total Horizontal and Vertical dimensions of fixture depend on glass shade selection Materials: glass, metal

Total Product Weight: with 6.5" Orb: 30 lbs; with 9.0" Orb: 36 lbs; with 7.0" Urchin: 30 lbs

E12 Candelabra Base Specifications* Light source: candelabra base E12 socket

Lamping: E12 base, G16.5 lamp, 40 W max, 250 V AC Max

* E12 Candelabra Base used with 6.5" Orb and 7" Urchin glass options

E26 Medium Base Specifications**

Light source: medium base E26 socket Lamping: E26 base, G25 lamp, 40 W max, 250 V AC max ** E26 Medium Base used with 9.0" Orb glass option

Round canopy with cloth covered SJT-3 cable Canopy dimensions: 7" Ø x 1" Canopy finish matches Metal Finish Field adjustable drop length: see specification sheet for details

Suitable for sloped ceilings UL listed for damp locations

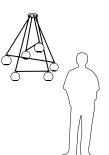
MATERIAL & FINISH OPTIONS



Each piece of hand-blown glass is a unique work of art. Dimensions, weight, and color will vary. When multiple fixtures are installed next to each other, expect some variation in shape and color.

Specifications subject to change.

Extended drop lengths and alternate glass finishes and shapes are available for an extra charge. Please contact local rep or factory directly.

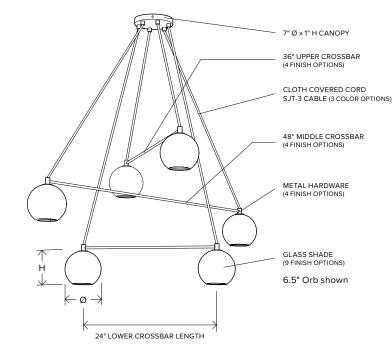


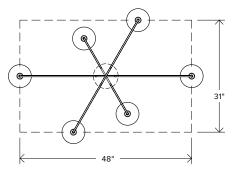
425 Peachtree Hills Ave NE #3, Atlanta, GA 30305 404.876.1064 sales@illumco.com

▲Warning. California Proposition 65 Warning for California Consumers. This product can expose you to chemicals including we cancer or birth defects or other reproductive harm. For more information go to www.P65Warnings.ca.gov

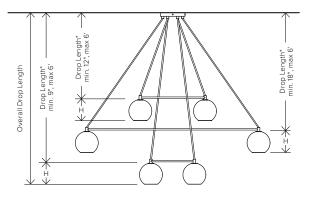
SPECIFICATION SHEET

siemon&salazar





48" x 31" * * Overall plan dimensions depend on glass shade selection.



*Drop length measured from ceiling to crossbar. 6.5" Orb and 9" crossbar to crossbar distance shown.

Total Horizontal and Vertical dimensions of fixture depend on glass shade selection.

GLASS SHADE OPTIONS*

GLASS FINISHES GLASS SHAPES	CLEAR GLASS GL-048	CLEAR BUBBLE GLASS GL-129	GREY BUBBLE GLASS GL-244	WHITE ENAMEL GLASS GL-245
6.5" ORB - 01 Ø - 6.5" H - 6.0" 4.0 lbs.				
9" ORB - 02 Ø - 9.5" H - 8.5" 5.0 lbs.				
7" URCHIN - 03 Ø - 7" H - 6" 4.0 lbs.		* Each piece of hand-blown glass is a unique work of art. Dimensions, weight, and color will vary. When multiple fixtures are installed next to each other, expect some variation in shape and color.		

GLASS FINISHES

IETAL FINISHES Crossbar, canopy, and hardware all match. taupe cloth (CM-132)	clear (CM-048)	clear bubble (CM-129)	grey bubble (CM-244)	white enamel (CM-245)	black cloth (CM-090)
	IETAL FINISHES		Crossbar, ca	anopy, and hardware all match.	taupe cloth (CM-132)
brushed brass (CM-008) satin nickel (CM-137) dark bronze (CM-134) black (CM-030) silver cloth (CM-133)					

▲Warning. California Proposition 65 Warning for California Consumers. This product can expose you to chemicals including we cancer or birth defects or other reproductive harm. For more information go to www.P65Warnings.ca.gov

CORD FINISHES