### siemon&salazar



6.5" enamel white orb, satin nickel, silver cord



9" clear orb, black, black cord



7" clear urchin, dark bronze, black cord



9" grey bubble, black, black cord



6.5"clear bubble orb, brushed brass, taupe cord

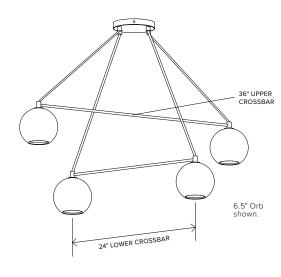
The Linea Lega chandelier is elegant, expressive, and strong. When you look at this fixture, it tells a story about the skill of the glass blowers and artisans that bring each unique Linea Lega to life. The metal and blown glass elevate this piece into a functional piece of art.

The Linea Lega 460 is part of the Linea Collection, which includes fixtures in various configurations and materials. See the full collection at siemonandsalazar.com. The Linea

Linea 460 and Linea 490 differ in how the crossbars meet. The crossbars meet at a 60° on the 460 and  $90^\circ$  on the 490. The Linea 460 works well in linear applications, over a bar, island or rectangular table, while the 490 works well over round tables.

## Linea Lega 460

chandelier





GLASS SHADE OPTIONS





7" URCHIN

Upper Crossbar: 36", Lower Crossbar: 24"

Crossbar length is from center to center of glass shade

Total Horizontal and Vertical dimensions of fixture depend on glass shade selection

Materials: glass, metal

Total Product Weight: with 6.5" Orb: 20 lbs; with 9.0" Orb: 24 lbs; with 7.0" Urchin: 20 lbs

#### E12 Candelabra Base Specifications\*

Light source: candelabra base E12 socket

Lamping: E12 base, G16.5 lamp, 40 W max, 250 V AC Max

\* E12 Candelabra Base used with 6.5" Orb and 7" Urchin glass options

### E26 Medium Base Specifications\*\*

Light source: medium base E26 socket

Lamping: E26 base, G25 lamp, 40 W max, 250 V AC max

\*\* E26 Medium Base used with 9.0" Orb glass option

Round canopy with cloth covered SJT-3 cable

Canopy dimensions: 7" Ø x 1"

Canopy finish matches Metal Finish

Field adjustable drop length: see specification sheet for details

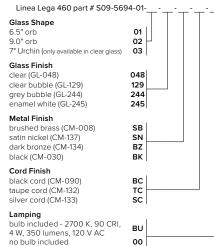
Suitable for sloped ceilings

UL listed for damp locations



no bulb included

### **MATERIAL & FINISH OPTIONS**

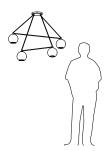


Each piece of hand-blown glass is a unique work of art. Dimensions, weight, and color will vary. When multiple fixtures are installed next to each other, expect some

variation in shape and color. Specifications subject to

change.

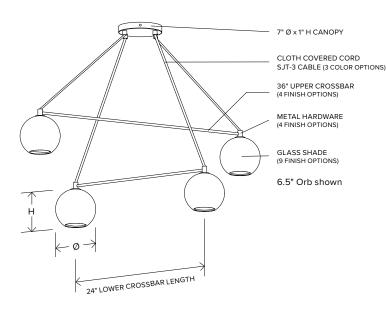
Extended drop lengths and alternate glass finishes and shapes are available for an extra charge. Please contact local rep or factory directly.

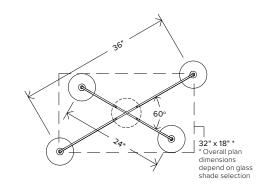


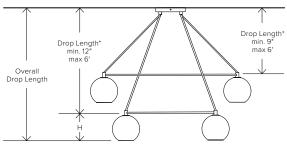
▲Warning. California Proposition 65 Warning for California Consumers. This product can expose you to chemicals including wo  $cancer\ or\ birth\ defects\ or\ other\ reproductive\ harm.\ For\ more\ information\ go\ to\ www.P65Warnings.ca.gov$ 



# SPECIFICATION SHEET







\*Drop length measured from ceiling to crossbar. 6.5" Orb and 9" crossbar to crossbar distance shown

Total Horizontal and Vertical dimensions of fixture depend on glass shade selection

### **GLASS SHADE OPTIONS\***

GLASS FINISHES	CLEAR GLASS GL-048	CLEAR BUBBLE GLASS	GREY BUBBLE GLASS	WHITE ENAMEL GLASS
GLASS SHAPES	02 040	GL-129	GL-244	GL-245
<b>6.5" ORB - 01</b> Ø - 6.5" H - 6.0" 4.0 lbs.				
<b>9" ORB - 02</b> Ø - 9.5" H - 8.5" 5.0 lbs.				
<b>7" URCHIN - 03</b> Ø - 7" H - 6" 4.0 lbs.		* Each piece of hand-blown glass is a unique work of art. Dimensions, weight, and color will vary. When multiple fixtures are installed next to each other, expect some variation in shape and color.		

## **GLASS FINISHES**



clear (CM-048)

brushed brass (CM-008)



clear bubble (CM-129)



grey bubble (CM-244)



white enamel (CM-245)

Crossbar, canopy, and hardware all match.

### **METAL FINISHES**



satin nickel (CM-137)



dark bronze (CM-134)



black (CM-030)

### **CORD FINISHES**



black cloth (CM-090)



taupe cloth (CM-132)



silver cloth (CM-133)



