

## **SAINTE ATELIER 05**

Sainte is a collection about the forces that anchor us, a suspension light in dialogue with gravity. Reimagining the rectangle in layered, colourful glass, Sainte offers an elegant floating mass supported by robust nylon ribbons. Powered by a flat wire embedded in the nylon, these anchors carry a casual, contemporary spirit: an everyday material flirting with its graceful, minimalist centre. The form can suspend from any height, at a specified angle, and in multiples, offering infinite architectures and possibilities. As a collection, it presents a dance of contrasting materials and an equilibrium of opposing powers.

type: suspension

construction: aluminum polished light block, glass anchor system and

ceiling anchors

polyester laminated glass (one side)

nylon ribbon

PMMA frosted diffuser

specifications: source: LED array, integrated

power consumption: 11W

colour temperature 2700K, 3000K, dim to warm.

see order guide

lumen output: 2700K - 499lm colour rendering index: ≥90 CRI colour consistency: 3 SDCM expected lifetime: ≥50 000h

control: 120-277V: On/Off, 0-10V, Phase Dimming (120V only)

220-240V: On/Off, Phase Dimming, DALI

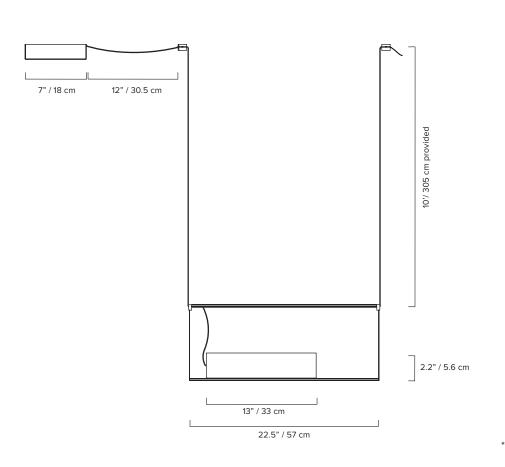
refer to our recommended list of dimmer models

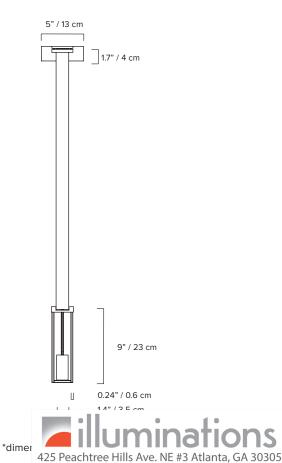
ribbon length:  $10^{\circ}$  / 305 cm each side, width:  $2^{\circ}$  / 5 cm

**weight:** 15.1 lb / 6.8 kg

certifications: [U] us ( ( vkoHs ( IP20

warranty: 2 years





sales@illumco.com

404.876.1064

## **ORDER GUIDE: SKU**

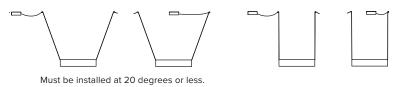
COLLECTION	MODEL	cc	DLOUR SIDE A	C	OLOUR SIDE B		_
STE sainte	05	вк	black	вк	black		
		BZ	bronze	ΒZ	bronze	ceiling anchor	canopy
		СО	cognac	со	cognac		
		DV	dove	DV	dove		
		EC	extra clear	EC	extra clear		
		FC	frosted extra clear	FC	frosted extra clear	nylon ribbon	
		GG	grass green	GG	grass green		
		GN	green	GN	green		
		GY	grey	GY	grey		
		PL	plum	PL	plum		anchor
		RU	ruby	RU	ruby	glass body	
		CC*	custom colour			light block	
STE	05	вк		вк		3	

NYLON RIBBON	CANOPY	COLOUR TEMPERATURE (CCT)	CONTROL	top
BK black	<b>BK</b> black	WL warm light (2700K)	<b>ZT</b> 0-10V dimming (120V only)	
<b>BG</b> beige	WH white	NL neutral light (3000K)	<b>PH</b> phase dimming	side A -     - side B
		D27 dim to warm (2700K to 2200K)	<b>DA</b> DALI (220-240V only)	
		<b>D30</b> dim to warm (3000K to 2200K)		bottom
		CCT Other CCT available upon request*		Top and bottom are always ultraclear and not available in colour
ВК	ВК	WL	ZT = STE05BKBKBKBKWLZ  example	т

<sup>\*</sup>Specific CCT selection only available in 100K increments, from 2200K to 4000K inclusively. Not available with Dim-to-Warm feature.

# GLASS BODY (\*Custom colours available upon request) NYLON RIBBON NYLON RIBBON NYLON RIBBON OF Custom colours available upon request) Dlack bronze cognac dove extra grass green grey plum ruby frosted extra clear

## MOUNTING OPTIONS



transparent



translucent —

## **DIMMER SPECIFICATIONS**

#### **TESTED DIMMER COMPATIBILITY LIST - 120V\***

Phase cut dimming (leading edge or trailing edge\*\*)

Dimmer brand	Model	Max level	Min level	Dimming Protocol
Cooper/Eaton	DAL06P	100%	0%	Phase Cut
Cooper/Eaton	DLC03P	100%	1%	Phase Cut
Cooper/Eaton	SLC03P	100%	0%	Phase Cut
Leviton	IPE04-1LZ	100%	5%	Phase Cut
Leviton	IPI06-1LZ	100%	0%	Phase Cut
Leviton	VPE06-1LZ	100%	8%	Phase Cut
Lutron	DVCL-153P	100%	0%	Phase Cut
Lutron	DVELV-303P	100%	5%	Phase Cut
Lutron	FAELV-500	100%	11%	Phase Cut
Lutron	MAELV-600	100%	10%	Phase Cut
Lutron	SELV-300P	100%	6%	Phase Cut
Lutron	TGCL-153P	100%	4%	Phase Cut

#### **TESTED DIMMER COMPATIBILITY LIST - 230V\***

Phase cut dimming (leading edge or trailing edge\*\*)

Dimmer brand	Model	Max level	Min level	Dimming Protocol
Busch-Jaeger	6523U	100%	0.1%	Phase Cut
CLIPSAL	32E450TM	100%	2.1%	Phase Cut
CLIPSAL	32E450UDM	100%	3.1%	Phase Cut
Diginet	MEDM	100%	0.0%	Phase Cut
Diginet	MMDM/PB	100%	0.0%	Phase Cut
ELKO	315GLE	100%	1.1%	Phase Cut
Finder	15.91.8	100%	1.3%	Phase Cut
Hager	EVN011	100%	0.7%	Phase Cut
Hager	EVN012	100%	0.8%	Phase Cut

Some dimmers require a minimum load, check specifications.


We recommend conducting your own test before final installation.

Trailing edge is also known as ELV or Reverse Phase.

 $<sup>^{*}</sup>$ Other dimmers that specify LED lamp compatibility may operate without issue.

<sup>\*\*</sup>Leading edge is also known as TRIAC or Forward Phase.

## **EU ENERGY LABEL**



#### NOTES:

- must be installed by an electrician
- LED may only be changed by Lambert & Fils or other authorized personnel
- not protected against liquids (refer to IP20)
- additional charges for modifications or for special orders
- please refer to maintenance sheet on website for cleaning instructions

