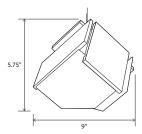




The Mica is simply a cube, which has been carefully deconstructed to a sculptural state. By way of the fixture's orientation and petal material composition, it exudes a certain organic symmetry. The Mica accent pendant acts as a beautiful node, creating a sense of space marked with an ambient glow.

Nick Sheridan Designer

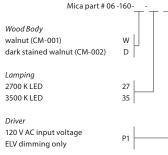
# Mica accent pendant



Dimensions: 9" Ø, 5.75" Materials: solid wood, polymer Product weight: 3 lb Light source: integrated LED Light output: 345 Lumens (source) Light color: 2700 K or 3500 K Color accuracy: 90+ CRI Power usage: 3.2 W Dimmable (see driver below) Brushed aluminum (CM-006) low-profile square canopy with white braided cord included Canopy dimensions: 4.5" x 4.5", 0.38" External LED driver (2.25" x 1.5" x 1") Accent pendants can be clustered by using multi-point round canopy or multi-point linear canopy See website for more canopy information 6'-0" drop length, field adjustable Suitable for a sloped ceiling Wood grain will vary Specifications subject to change



## MATERIAL & FINISH OPTIONS



Includes frosted polymer (CM-024)





Mica low-profile square canopy



walnut (CM-001)



dark stained walnut (CM-002)





# Mica L E26 Mica L Integrated LED

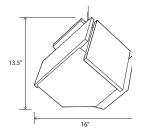
The Mica is simply a cube, which has been carefully deconstructed to a sculptural state. By way of the fixture's orientation and petal material composition, it exudes a certain organic symmetry. The Mica accent pendant acts as a beautiful node, creating a sense of space marked with an ambient glow.

low-profile round canopy with SVT cord

square canopy

Nick Sheridan Designer

## Mica L pendant



Dimensions: 16" Ø, 13.5" Materials: solid wood, polymer Product weight: 8 lb Suitable for a sloped ceiling

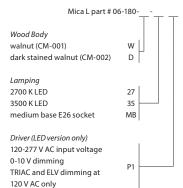
Integrated LED Specifications
Light output: 1250 Lumens (source)
Light color: 2700 K or 3500 K
Color accuracy: 90+ CRI
Power usage: 13 W
Dimmable (see driver below)
Brushed aluminum (CM-006) extended-profile
square canopy with white braided cord included
Canopy dimensions: 4.5" x 4.5", 1.63"
Canopy required to house LED driver
(3.3" x 1.6" x 1.0")
See website for more canopy information
6'-0" drop length, field adjustable

Medium Base Specifications
Lamping: E26 base, type A lamp, 60 W max
Bulb not included
Input voltage: 250 V AC max
White (CM-060) low-profile round canopy
with clear SVT cord included
Canopy dimensions: 5"Ø, 0.3"
6'-0" drop length, field adjustable

Wood grain will vary Specifications subject to change



## MATERIAL & FINISH OPTIONS



Includes frosted polymer (CM-024)



walnut (CM-001)



dark stained walnut (CM-002)

