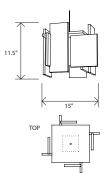
$C \in \cap \cap O^{\circ}$

Abeo pendant



Dimensions - 15" Ø - 11.5" H Solid wood, frosted polymer (CM-024) Product weight - 7 lbs Energy efficient LED light source Light output - 1250 Lumens Light color - 2700 K (warm) Color accuracy – 90+ CRI Power usage - 13W Dimmable (use TRIAC or ELV dimmer) Must use included external LED driver Extended canopy included, required to house LED driver: 3.25" x 2.25" x 1.25" See page 36 for more canopy information 6' drop length, field adjustable Suitable for a sloped ceiling Wood grain will vary Specifications subject to change



MATERIAL & FINISH OPTIONS


Abeo part # 06 - 190 -

W

D

Wood Body: walnut (CM-001) dark stained walnut (CM-002)

Alternate input voltages available



Non-pictured finish option Dark Stained Walnut (CM-002)

©2016 Cerno, L.L.C. All Rights Reserved. The Cerno graphic is a registered trademark of cerno, L.L.C. Cerno reserves the right to change specifications for product improvements without notification.

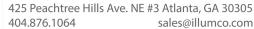
I wanted to create a simple geometric sculpture that lets the light inside just sneak out around the floating walnut planes - letting the natural wood fall in and out of the light. It is this play with contrast and light and shadow that makes the Abeo such a dynamic piece.

Nick Sheridan Designer



walnut, above and below





sales@illumco.com