VELVET – US VEL 050 – technical sheet





USVEL050

Design by Manuel Vivian

Collection of ceiling and suspended lamps. The cone-shaped lampshade is covered with a flameretardant Micro 2000 fabric, which has a suede effect. Available in several colours and sizes.

Typology: SUSPENDED LAMP

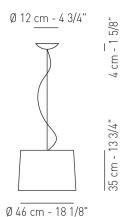
Ratings

- •E26 or GX24q-4 or GU24 LED
- Downlight and upper diffused
- •Installs over 4 in. octagonal J-box
- •Power supply 120V AC •Switch mode: on-off
- Steel frame

GU24 LED VERSION

- •CCT 2700 K, CRI 80
- •Dimmable ELV trailing edge, phase cut LED bulbs





Ø 50 cm - 19 5/8"

Lampshade

Micro 2000 flame retardant fabric 80% polyester + 20% cotton Fleece finishing 100% polyester Weight 276 ± 5% gr/m² Abrasion resistance (Martindale) 25.000 ± 10% rubs

Pilling grade 4/5

Light fastness grade 4/5 + selfextinguishing PVC.

Glow wire 750 °C

Product code composition

VELVET / diffuser INCLUDED									
Туре	Article	Colo (lam	urs ipshade)	Colour (Radial diffuser)		Source			
US	VEL 050 E26	ВС	ice white	ВС	white	E26	1 x Max 17W LED or 1 x Max 26W fluo		
	VEL 050 FLE	AR	orange	BL	electric blue	FLE	GX24q-4 1x42W 120Vac		
	VEL 050 LED	ΑZ	light blue	BW	warm white	LED	GU24 1x15W - included 120Vac - CRI 80 diffused beam - 2700K 1600 lm - 107 lm/W		
		ВА	ivory white	GI	gold yellow		dimmable ELV RABLING EDGE PHASE CUT		
		BL	blue	МА	brown				
		MA	brown	МТ	brick red				
		NE	black	NE	black				
		RB	burgundy						
				RS	red				
	0.00			VE	green				
(II).	D DDV LOCATION								



DRY LOCATION

example composition code US VEL050LED

Available lampshade colors



ВС Ice white

White



AR Orange



ΑZ Light blue



BA Ivory white



BL Blue



MA Brown



ΝE

Black

Available radial diffuser colors



Electric blue



RW Warm white



GΙ Gold yellow



MA Brown



MT

Brick red

NE

Black



RB Burgundy



RS Red



RB

Burgundy

VΕ Green

USVEL050_

CUSTOMER

NOTES

425 Peachtree Hills Ave. NE #3 Atlanta, GA 30305 404.876.1064 sales@illumco.com

Luminous flux for all built-in LED luminaires is shown at source level. Technical data could be subject to alteration without notice. Axo Light does not provide legal guarantee for the

VELVET – US VEL 070 – technical sheet





USVEL070

Design by Manuel Vivian

Collection of ceiling and suspended lamps. The coneshaped lampshade is covered with a flame-retardant Micro 2000 fabric, which has a suede effect. Available in several colours and sizes.

Typology: SUSPENDED LAMP

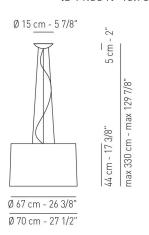
Ratings

- •E26 or GX24q-4 or GU24 LED
- Downlight and upper diffused
- •Installs over 4 in. octagonal J-box
- •Power supply 120V AC •Switch mode: on-off
- Steel frame

GU24 LED VERSION

- •CCT 2700 K, CRI 80
- •Dimmable ELV trailing edge, phase cut LED bulbs

lb 14.33 ft3 16.95



Lampshade

Micro 2000 flame retardant fabric 80% polyester + 20% cotton Fleece finishing 100% polyester Weight 276 \pm 5% gr/m² Abrasion resistance (Martindale) 25.000 ± 10% rubs

Pilling grade 4/5

Light fastness grade 4/5 + selfextinguishing PVC.

Glow wire 750 °C

Product code composition

VELVET / diffuses INCLUDED

VELVET / diffuser INCLUDED								
Туре	Article	Colours (lampshade)		Colour (Radial diffuser)		Source		
US	VEL 070 E26	ВС	ice white	ВС	white	E26	1 x Max 17W LED or 1 x Max 26W fluo	
	VEL 070 FLE	AR	orange	BL	electric blue	FLE	GX24q-4 1x42W 120Vac	
	VEL 070 LED	ΑZ	light blue	BW	warm white	LED	GU24 1x15W - included 120Vac - CRI 80 diffused beam - 2700K 1600 lm - 107 lm/W	
		ВА	ivory white	GI	gold yellow		TRAILING EDGE PHASE CUT	
		BL	blue	МА	brown			
		МА	brown	МТ	brick red			
		NE	black	NE	black			
		RB	burgundy	RB	burgundy			
				RS	red			
				VE	green			

DRY LOCATION

Us VEL070E26 example composition code AZ BL

Available lampshade colors



















ВС Ice white









MA Brown

NE Black



Burgundy

Available radial diffuser colors





















Red



ВС White

Electric blue

BW Warm white

GI Gold yellow

MA Brown

MT Brick red

ΝE Black

RB Burgundy RS

VΕ Green

USVEL070_____

CUSTOMER

NOTES

Luminous flux for all built-in LED luminaires is shown at source level. Technical data could be subject to alteration without notice. Axo Light does not provide legal guarantee for the







USVEL100 Design by Manuel Vivian

Collection of ceiling and suspended lamps. The cone-shaped lampshade is covered with a flame-retardant Micro 2000 fabric, which has a suede effect. Available in several colours and sizes.

Typology: SUSPENDED LAMP

Ratings

- •E26 or GX24q-4 or GU24 LED or built in LED
- Downlight and uplight
- •Installs over 4 in. octagonal
- J-box (support independently) •Power supply 120V AC
- ·Switch mode: on-off
- Steel frame

FLE VERSION

•Power supply 120/277V AC

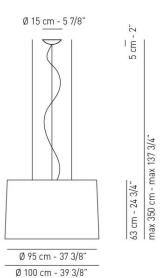
L10 BUILT IN LED **VERSION**

- •CCT 3000 K, CRI 90
- •Power supply 120/277V AC •Dimmable ELV 0-10V LED driver

GU24 LED VERSION

•CCT 2700 K, CRI 80 Dimmable ELV trailing edge, phase cut LED bulbs

lb 38.58 ft³ 40.96



Lampshade

Micro 2000 flame retardant fabric 80% polyester + 20% cotton

Fleece finishing 100% polyester

Weight 276 ± 5% gr/m²

Abrasion resistance (Martindale) 25.000 ± 10% rubs

Pilling grade 4/5

Light fastness grade 4/5 + self-extinguishing PVC.

Glow wire 750 °C

Product code composition

VELVET / diffuser INCLUDED, with upward and downward lighting

Туре	Article	Colours (lampshade)		Colour (Radial diffuser)		Source	
US	VEL 100 E26	ВС	ice white	ВС	white	E26	4 x Max 17W LED or 4 x Max 26W fluo
	VEL 100 FLE	AR	orange	BL	electric blue	FLE	GX24q-43x42W + 1x42W 120/277Vac
	VEL 100 LED	ΑZ	light blue	BW	warm white	LED	GU24 4x15W - included 120Vac - CRI 80 diffused beam - 2700K 6400 lm - 107 lm/W
		ВА	ivory white	GI	gold yellow		+ dimmable ELV TRAILING EDGE PHASE CUT
	VEL 100 L10	BL	blue	МА	brown	L10	95W LED - integrated 120/277Vac - CRI90 diffused beam - 3000K
		MA	brown	МТ	brick red		10700 lm - 113 lm/W
		NE	black	NE	black		
		RB	burgundy	RB	burgundy		
				RS	red		
				VE	green		



DRY LOCATION

example composition code US VEL100FLE BC BC

Available lampshade colors



ВС Ice white



AR Orange



ΑZ Light blue



ВА Ivory white



BL Blue



MA Brown

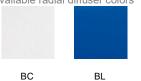


ΝE Black



RΒ Burgundy

Available radial diffuser colors



Electric blue



BW Warm white



Gold yellow



MA

Brown

МТ

Brick red



NE

Black



Burgundy

RB



RS Red



VΕ Green

USVEL100_____

White

CUSTOMER

NOTES

425 Peachtree Hills Ave. NE #3 Atlanta, GA 30305 404.876.1064 sales@illumco.com

Luminous flux for all built-in LED luminaires is shown at source level.

Technical data could be subject to alteration without notice. Axo Light does not provide legal guarantee for the accuracy of th

VELVET – US VEL 160 – technical sheet





Ø 15 cm - 5 7/8"

Ø 150 cm - 59 Ø 160 cm - 63

Fleece finishing 100% polyester Weight 276 ± 5% gr/m²

Micro 2000 flame retardant fabric 80% polyester +

Abrasion resistance (Martindale) 25,000 ± 10% rubs

Light fastness grade 4/5 + self-extinguishing PVC.

Lampshade

Pilling grade 4/5

Glow wire 750 °C

lb 55.11 ft3 152.55

5 cm

max 380 cm - max 149 5/8" 90 cm - 35 3/8°

USVEL160 Design by Manuel Vivian

Collection of ceiling and suspended lamps. The cone-shaped lampshade is covered with a flame-retardant Micro 2000 fabric, which has a suede effect. Available in several colours and sizes.

Typology: SUSPENDED LAMP

Ratings

- •E26 or GX24q-4 or GU24 LED or built in LED
- Downlight and uplight
- •Installs over 4 in. octagonal
- J-box (support independently)
- •Power supply 120V AC •Switch mode: on-off
- Steel frame

FLE VERSION

•Power supply 120/277V AC

L10 BUILT IN LED **VERSION**

- •CCT 3000 K, CRI 90
- •Power supply 120/277V AC •Dimmable ELV 0-10V LED driver

GU24 LED VERSION

•CCT 2700 K, CRI 80 Dimmable ELV trailing edge, phase cut LED bulbs

Product code composition

VELVE	VELVET / diffuser INCLUDED, with upward and downward lighting							
Туре	Article	Colours (lampshade)		Colour (Radial diffuser)		Source		
US	VEL 160 E26	ВС	ice white	ВС	white	E26	5 x Max 17W LED or 5 x Max 26W fluo	
	VEL 160 FLE	AR	orange	BL	electric blue	FLE	GX24q-4 4x42W + GX24q-5 1x57W 120/277Vac	
	VEL 160 LED	ΑZ	light blue	BW	warm white	LED	GU24 5x15W - included 120Vac - CRI 80 diffused beam - 2700K 8000 lm - 107 lm/W	
		ВА	ivory white	GI	gold yellow		- I dimmable ELV RAJELING EDGE PHASE CUT	
	VEL 160 L10	BL	blue	МА	brown	L10	95W LED - integrated 120/277Vac - CRI90 diffused beam - 3000K	
		МА	brown	МТ	brick red		10700 lm - 113 lm/W	
		NE	black	NE	black			
		RB	burgundy	RB	burgundy			
				RS	red			
				VE	green			

CUSTOMER

Luminous flux for all built-in LED luminaires is shown at source level.



DRY LOCATION

VEL160E26 example composition code US BA MT

Available lampshade colors BL BC AR ΑZ BA MA ΝE RR Ice white Orange Light blue Ivory white Blue Brown Black Burgundy Available radial diffuser colors ВL RW GΙ RR RS ٧F BC MA MT NF Electric blue Gold yellow White Warm white Brown Brick red Burgundy Green Black Red

USVEL160_____

NOTES

425 Peachtree Hills Ave. NE #3 Atlanta, GA 30305 Technical data could be subject to alteration without notice. Axo Light does not provide legal guarantee for the 404.876.1064 sales@illumco.com